

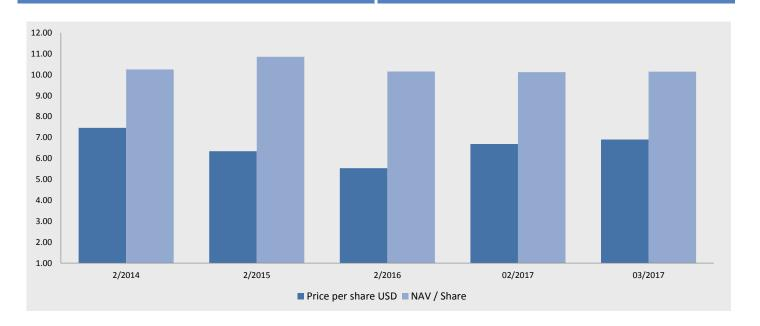


About JZCP

JZCP is a London listed fund which invests in US and European microcap companies and US real estate. It receives investment advice from Jordan/Zalaznick Advisers, Inc. ("JZAI"), which works with the existing management of microcap companies to help build better businesses, create value and deliver strong returns to investors.

Investment Objective

JZCP seeks to create a portfolio of investments in businesses in the United States and Europe, providing an overall return comprised of a current yield and capital appreciation.



Company Summary

	Ordinary Shares	ZDP Shares 2022	CULS(1)
Number of Shares	83,907,516	11,907,720	3,886,114
Gross Assets (\$000's) in USD	\$1,102,469	n/a	n/a
NAV (\$000's) in USD	\$850,497	n/a	n/a
NAV per Share in USD	\$10.14	n/a	n/a
NAV per Share in GBP	£8.11	n/a	n/a
ZDP / CULS Value (£000's) in GBP	n/a	£43,547	£38,861
ZDP / CULS Value per Share	n/a	£3.89 ⁽²⁾	£10.00
Quoted Market Price (End of Month) in GBP	£5.52	£4.16	£11.45
Market Capitalization (\$000's) in GBP	£463,169	£49,477	£44,496
Quoted Market Price (End of Month) in USD	\$6.90(3)	n/a	n/a
Market Capitalization (\$000's) in USD	\$579,170(3)	\$61,868(3)	\$55,640 ⁽³⁾
Premium / (Discount) to NAV per Share	(31.9%)	n/a	n/a
Premium / (Discount) to Value per Share	n/a	6.9%	14.5%
Currency in quotation	GBP	GBP	GBP
Ticker	JZCP	JZCZ	JZCC

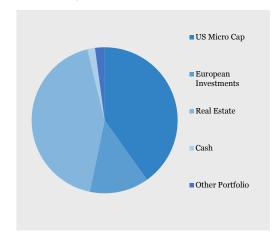
Top 10 Holdings (Excluding Cash & Equivalents)

	Investment Type	Value \$ ⁽⁴⁾	% of Total
Design District Assemblage	Real Estate	90,214	9%
Industrial Services Solutions Vertical	US Micro-Cap	84,158	8%
Fulton Assemblage	Real Estate	68,281	6%
Williamsburg Retail Assemblage	Real Estate	66,388	6%
Factor Energia	European Investments	61,706	6%
Greenpoint	Real Estate	56,981	5%
Healthcare Revenue Cycle Management Vertical	US Micro-Cap	53,003	5%
TierPoint	US Micro-Cap	46,813	4%
RedBridge Bedford	Real Estate	40,652	4%
Roebling Portfolio	Real Estate	34,177	3%
Top 10 Holdings (Ex. Casl	h & Equivalents)	\$602,373	56%
Remaining Holdings (Ex. Cash & Equivalents)		480,599	44%
Total Holdings (Ex. Cash	& Equivalents)	\$1,082,972	100%





Summary of Portfolio

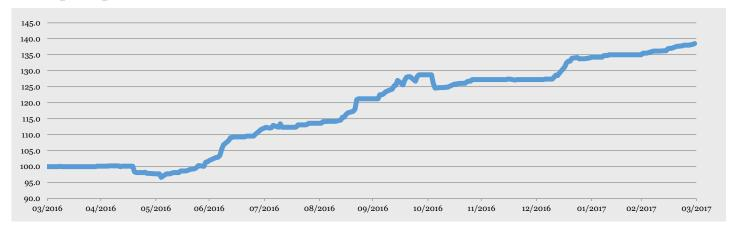


Total Private Investments Number Fair Value \$(4) % to Total US Micro Cap 442,180 40% European Investments 13% 13 144,733 Real Estate 43% 59 472,757 Other Portfolio 2% 23,302 4 Total \$1,082,972 98% 97

Total Cash		
	Number Fair Value \$(4)	% to Total
Cash	18,997	2%
Total	\$18,997	2%

Total Investments and Cash				
	Number	Fair Value \$(4)	% to Total	
Total	97	\$1,101,969	100%	

Share price performance



Contacts

Manager

Jordan/Zalaznick Advisers, Inc. 9 West 57th Street 33rd Floor New York, NY 10019

Auditor

Ernst & Young LLP PO Box 9 **Royal Chambers** St. Julian's Avenue St. Peter Port Guernsey, GY1 4AF

Registrar

Equiniti Limited Aspect House Spencer Road Lancing West Sussex, BN99 6ZX

Administrator

Northern Trust International Fund Administration Services (Guernsey)Limited Trafalgar Court Les Banques St. Peter Port Guernsey, GY13QL

If you want more information regarding JZCP, please call Kit Dunford at FTI Consulting on +44 (0)20 3727 1143.

Disclaimer

Disclaimer

This Monthly Fact Sheet updates as of 31 March 2017 various information as to JZCP and its investment portfolio available from third parties whilst continuing as of 28 February 2017 the valuations shown above (and as included in the NAV) for Micro-Cap and unquoted Unaffiliated Mezzanine investments as reported in the year-end financials, issued on 17 May 2017. Before making investment decisions, investors should consider that the value of JZCP's investments, and the income from them, may go down as well as up and is not guaranteed; that the market price for JZCP shares, depending on supply and demand, may trade at a discount to NAV; and that past performance cannot be relied upon as a guide to future performance. Investors should also consult with their count independent financial and tax advises when medical investment. consult with their own independent financial and tax advisers when making investment

decisions. Although issued and approved by JZCP, this Monthly Fact Sheet does not constitute a solicitation or advice to buy or sell any security.

Footnotes

- (1) Convertible Unsecured Subordinated Loan Stock (CULS)
- (2) Represents accreted balance as of 31 March 2017 (3) Assumes an exchange rate as of 31 March 2017 of \$1.25 to £1.00

(4) USD in thousands.