

About JZCP

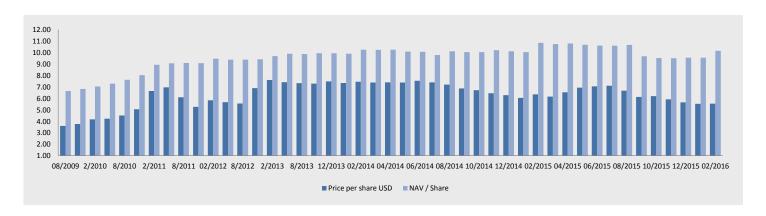
JZCP is a London listed fund which invests in high quality US and European microcap companies and US real estate. It receives investment advice from Jordan/Zalaznick Advisers, Inc. ("JZAI"), which works with the existing management of microcap companies to help build better businesses, create value and deliver strong returns to investors.

Investment Objective

JZCP seeks to create a portfolio of investments in businesses in the United States and Europe, providing a superior overall return comprised of a current yield and significant capital appreciation.

Recent Events

- In February 2016, JZCP invested \$5.7 million in Chemco, a business that blends and sells water and wastewater treatment chemicals
- In February 2016, JZCP invested \$22.6 million in a portfolio of properties in Miami's Design District neighborhood
- In February 2016, JZCP received proceeds of \$81.0 million from the secondary sale of its stake in certain European micro-cap companies



Company Summary

| | Ordinary Shares | ZDP Shares 2016 | ZDP Shares 2022 | CULS(1) |
|---|--------------------------|-----------------------|-----------------------|-------------------------|
| Number of Shares | 83,907,516 | 8,799,421 | 11,907,720 | 3,886,114 |
| NAV (\$000's) in USD | \$851,739 | n/a | n/a | n/a |
| NAV per Share in USD | \$10.15 | n/a | n/a | n/a |
| NAV per Share in GBP | £7.28 | n/a | n/a | n/a |
| ZDP / CULS Value (£000's) in GBP | n/a | £31,741 | £41,273 | £38,861 |
| ZDP / CULS Value per Share | n/a | £3.61 ⁽²⁾ | £3.58 ⁽²⁾ | £10.00 ⁽³⁾ |
| Quoted Market Price (End of Month) in GBP | £3.97 | £3.66 | £3.75 | £11.85 |
| Market Capitalization (\$000's) in GBP | £333,113 | £32,162 | £44,678 | £42,747 |
| Quoted Market Price (End of Month) in USD | \$5.53(4) | n/a | n/a | n/a |
| Market Capitalization (\$000's) in USD | \$464,226 ⁽⁴⁾ | \$44,821(4) | \$62,263(4) | \$59,573 ⁽⁴⁾ |
| Premium / (Discount) to NAV per Share | (45.5%) | n/a | n/a | n/a |
| Premium / (Discount) to Value per Share | n/a | 1.3% | 4.9% | 10.0% |
| Currency in quotation | GBP | GBP | GBP | GBP |
| Ticker | JZCP | JZCN | JZCZ | JZCC |

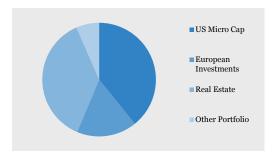
Top 10 Holdings (Excluding Cash & Equivalents)

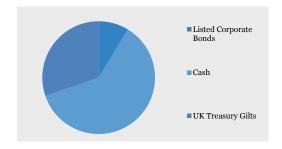
| | Investment Type | Value \$ | % of Total |
|------------------------------|----------------------|-----------|---------------|
| Industrial Service Solutions | US Micro-Cap | 84,372 | 8% |
| Fulton | Real Estate | 62,822 | 6% |
| Factor Energia, S.A. | European Investments | 57,907 | 6% |
| Greenpoint | Real Estate | 56,138 | 6% |
| JZCP Bright Spruce, Ltd. | Other | 45,940 | 5% |
| Triwater Holdings, LLC | Micro-Cap | 44,776 | 4% |
| Redbridge Bedford | Real Estate | 44,604 | 4% |
| TierPoint, LLC | US Micro-Cap | 44,312 | 4% |
| BH Solutions, LLC | US Micro-Cap | 35,434 | 4% |
| Williamsburg Retail | Real Estate | 28,257 | 3% |
| | | | |
| Top 10 Holdings (Ex. Ca | ash & Equivalents) | \$504,560 | 50% |
| Remaining Holdings (Ex. C | ash & Equivalents) | 493,924 | 50% |
| Total Holdings (Ex. Cas | h & Equivalents) | \$998,484 | 100% |





Summary of Portfolio





| Total Private Investments | | | |
|----------------------------------|--------|------------------|------------|
| | Number | Fair Value \$(5) | % to Total |
| US Micro Cap | 55 | 386,173 | 34% |
| European Investments | 13 | 168,797 | 15% |
| Real Estate | 51 | 366,158 | 32% |
| Other Portfolio | 5 | 64,320 | 6% |
| Total | 124 | \$985,448 | 87% |

| Total Listed Investments (Including Cash & Equivalents) | | | |
|---|--------|------------------|------------|
| | Number | Fair Value \$(5) | % to Total |
| Listed Corporate Bonds | | 13,036 | 1% |
| Cash | | 91,937 | 8% |
| UK Treasury Gilts | | 45,608 | 4% |
| Total | О | \$150,581 | 13% |

| Total Investments Assets (including cash & Equivalents) | | | |
|---|--------|------------------------------|------------|
| | Number | Fair Value \$ ⁽⁵⁾ | % to Total |
| Total | 124 | \$1,136,029 | 100% |

Total Investments Assets (Including Coch & Equivalents)

Share price performance



Contacts

Manager

Jordan/Zalaznick Advisers, Inc. 9 West 57th Street 33rd Floor New York, NY 10019

Auditor

Ernst & Young LLP PO Box 9 **Royal Chambers** St. Julian's Avenue St. Peter Port Guernsey, GY1 4AF

Registrar

Equiniti Limited Aspect House Spencer Road Lancing

West Sussex, BN99 6ZX

Administrator

Northern Trust International Fund **Administration Services** (Guernsey)Limited Trafalgar Court Les Banques St. Peter Port Guernsey, GY1 3QL

If you want more information regarding JZCP, please call Kit Dunford at FTI Consulting on +44 (0)20 3727 1143.

Disclaimer

This Monthly Fact Sheet updates as of 29 February 2016 various information as to JZCP and its investment portfolio available from third parties as well as the valuations shown for unquoted Micro-Cap and Mezzanine investments. Before making investment decisions, investors should consider that the value of JZCP's investments, and the income from them, may go down as well as up and is not guaranteed; that the market price for JZCP shares, depending on supply and demand, may trade at a discount to NAV; and that past performance cannot be relied upon as a guide to future performance. Investors should also consult with their own independent financial and tax advisers when making investment decisions. Although issued and approved by JZCP, this Monthly Fact Sheet does not constitute a solicitation or advice to buy or sell any security.

Footnotes

- (1) Convertible Unsecured Subordinated Loan Stock (CULS)
- (2) Represents accreted balance as of 29 February 2016 (3) Represents nominal value
- (4) Assumes an exchange rate as of 29 February 2016 of \$1.39 to £1.00 (5) USD in thousands.