

About JZCP

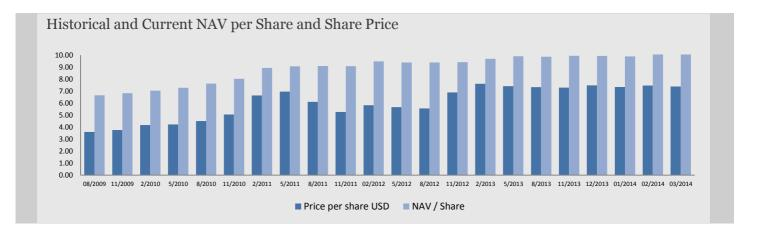
JZCP is a London listed private equity fund which invests in high quality US and European micro cap companies. It receives investment advice from Jordan/Zalaznick Advisers, Inc. ("JZAI"), which works with the existing management of micro cap companies to help build better businesses, create value and deliver strong returns to investors.

Investment Objective

JZCP seeks to create a portfolio of investments in businesses in the United States and Europe, providing a superior overall return comprised of a current yield and significant capital appreciation.

Recent Events

• On 30 April 2014, JZCP invested \$4.2 million in Igloo Products Corp.



Company Summary	7	
		Zero Dividend
		Preference
	Ordinary Shares	("ZDP") Shares
Number of Shares	65,018,607	20,707,141
NAV (\$000's) in USD	\$665,240	n/a
NAV per Share in USD	\$10.23	n/a
NAV per Share in GBP	£6.14	n/a
ZDP Value (£000's) in GBP	n/a	£64,443
ZDP Value per Share	n/a	£3.11 (1
Quoted Market Price		
(End of Month) in GBP	£4.43	£3.38
Market Capitalization		
(\$000's) in GBP	£288,032	£69,990
Quoted Market Price		
(End of Month) in USD	\$7.39 (2)	n/a
Market Capitalization		
(\$000's) in USD	\$480,193 (2)	\$ 116,684 ₍₂
Premium / (Discount)		
to NAV per Share	(27.8%)	n/a
Premium / (Discount)		
to ZDP Value per Share	n/a	8.6%
Currency in quotation	GBP	GBI
Ticker	JZCP	JZCN

	T	nvestment	% of
	-	Value \$(3)	Total
		1.00	
Factor Energia, S.A.	European Investments	92,235	12%
Safety Insurance Group, Inc.	. Listed Equities	62,276	8%
Industrial Service Solutions	US Micro Cap	35,197	5%
Greenpoint	Real Estate	32,750	4%
Accutest Holdings, Inc.	US Micro Cap	32,168	4%
Grupo Ombuds	European Investments	31,011	4%
Dental Services Group, Inc.	US Micro Cap	30,515	4%
Amptek, Inc.	US Micro Cap	26,220	4%

TWH Water Treatment Ind, Inc.US Micro Cap22,1493%Top 10 Holdings (Ex. Cash & Equivalents)\$388,22251%Remaining Holdings (Ex. Cash & Equivalents)\$368,45249%Total Holdings (Ex. Cash & Equivalents)\$756,674100%

3%

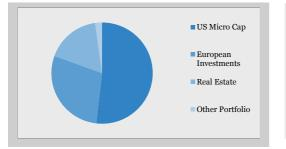
23,701

Milestone Aviation Group Limited US Micro Cap

Top 10 Holdings (Excluding Cash & Equivalents)

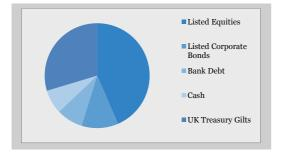


Summary of Portfolio





	Number	Fair Value \$(3)	% to Total
• US Micro Cap	34	344,945	43%
 European Investments 	9	190,589	24%
• Real Estate	10	115,099	14%
Other Portfolio	6	14,681	2%
Total	59	\$ 665,314	83%



Total Listed Investments (including Cash & Equivalents)

	Number	Fair Value \$(3)	% to Total
Listed Equities	2	63,140	8%
 Listed Corporate Bonds 	1	16,390	2%
• Bank Debt	1	11,830	2%
• Cash		10,747	1%
• UK Treasury Gilts		43,032	5%
Total	4	\$ 145,139	17%

Total Investments Assets (including Cash & Equivalents)

	Number	Fair Value \$(3)	% to Total
Total	63	\$ 810,453	100%

Share price performance



Contacts Manager Jordan/Zalaznick Advisers, Inc. 9 West 57th Street 33rd Floor New York, NY 10019	Auditor Ernst & Young LLP PO Box 9 Royal Chambers St. Julian's Avenue St. Peter Port Guernsey, GY1 4AF	Registrar Equiniti Limited Aspect House Spencer Road Lancing West Sussex, BN99 6ZX	Administrator Northern Trust International Fund Administration Services (Guernsey) Limited Trafalgar Court Les Banques St. Peter Port Guernsey, GY1 3QL
--	--	---	--

If you want more information regarding JZCP, please call Kit Dunford at FTI Consulting on +44 (0)20 3727 1143.

Disclaimer

This Monthly Fact Sheet updates as of 31 March 2014 various information as to JZCP and its investment portfolio available from third parties whilst continuing as of 28 February 2014 the valuations shown above (and as included in the NAV) for Micro-Cap and unquoted Unaffiliated Mezzanine investments as reported in the Annual Financial Statements issued 6 May 2014. Before making investment decisions, investors should consider that the value of JZCP's investments, and the income from them, may go down as well as up and is not guaranteed; that the market price for JZCP shares, depending on supply and demand, may trade at a discount to NAV; and that past performance cannot be relied upon as a guide to future performance. Investors should also consult with their own independent financial and tax advisers when making investment decisions. Although issued and approved by JZCP, this Monthly Fact Sheet does not constitute a solicitation or advice to buy or sell any security.

Footnotes

- (1) Represents accreted balance as of 31 March 2014.
- (2) Assumes an exchange rate as of 31 March 2014 of \$1.67 to £1.00.
- (3) USD in thousands.

Company Summary www.jzcp.com March 2014