

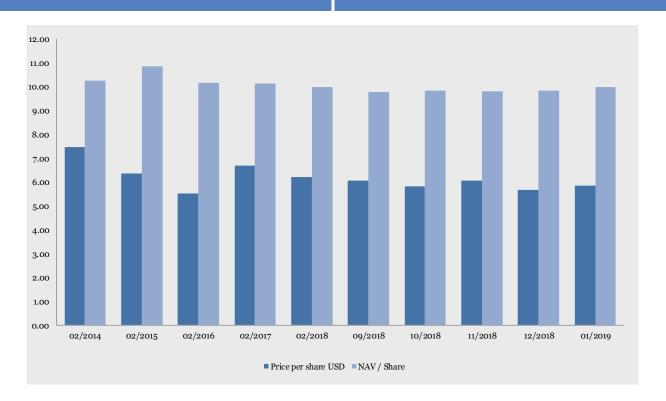


About JZCP

JZCP is a London listed fund which invests in US and European microcap companies and US real estate. It receives investment advice from Jordan/Zalaznick Advisers, Inc. ("JZAI"), which works with the existing management of microcap companies to help build better businesses, create value and deliver strong returns to investors.

Investment Objective

JZCP seeks to create a portfolio of investments in businesses in the United States and Europe, providing a superior overall return comprised of a current yield and significant capital appreciation.



Company Summary

	Ordinary Shares	ZDP Shares 2022	CULS ⁽¹⁾
Number of Shares	80,666,838	11,907,720	3,886,114
Gross Assets (\$000's) in USD	\$1,099,918	n/a	n/a
NAV (\$000's) in USD	\$794,168	n/a	n/a
NAV per Share in USD	\$9.85	n/a	n/a
NAV per Share in GBP	£7.48	n/a	n/a
ZDP / CULS Value (£000's) in GBP	n/a	£47,790	£38,861 (2)
ZDP / CULS Value per Share	n/a	£4.01	£10.00
Quoted Market Price (End of Month) in GBP	£4.45	£4.29	£10.50
Market Capitalization (\$000's) in GBP	£358,967	£51,084	£40,804
Quoted Market Price (End of Month) in USD	\$5.85 (3)	n/a	n/a
Market Capitalization (\$000's) in USD	\$472,204 (3)	\$67,199 (3)	\$53,676 (3)
Premium / (Discount) to NAV per Share	(40.5%)	n/a	n/a
Premium / (Discount) to Value per Share	n/a	6.9%	5.0%
Currency in quotation	GBP	GBP	GBP
Ticker	JZCP	JZCZ	JZCC

Top 10 Holdings (Excluding Cash & Equivalents)

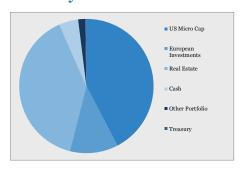
Real Estate	105,292	10%
US Micro-Cap	94,074	9%
Real Estate	67,363	6%
European	65,553	6%
Real Estate	60,735	6%
US Micro-Cap	46,813	4%
Real Estate	42,404	4%
US Micro- Cap	40,455	4%
US Micro-Cap	40,162	4%
US Micro- Cap	38,285	4%
ı & Equivalents)	\$601,136	57%
n & Equivalents)	\$443,872	43%
& Equivalents)	\$1,045,008	100%
ł	US Micro-Cap Real Estate European Real Estate US Micro-Cap Real Estate US Micro-Cap US Micro-Cap	US Micro-Cap 94,074 Real Estate 67,363 European 65,553 Real Estate 60,735 US Micro-Cap 46,813 Real Estate 42,404 US Micro-Cap 40,455 US Micro-Cap 40,162 US Micro-Cap 38,285 A & Equivalents) \$601,136 A & Equivalents) \$443,872

37-1--- A (4)





Summary of Portfolio

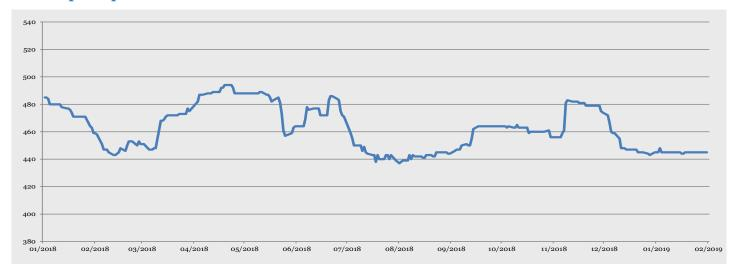


Total Private Investments				
	Number	Fair Value \$ ⁽⁴⁾	% to Total	
US Micro Cap	25	465,692	42%	
European Investments	18	127,533	12%	
Real Estate	60	433,401	39%	
Other Portfolio	3	18,382	2%	
Total	106	\$1,045,008	95%	

Total Cash			
	Number Fair Val	lue \$ ⁽⁴⁾ % to Total	l
Cash		51,106 5%	5
Treasury		3,299 0%	ő
Total		54,405 5%	5

Total Investments and Cash			
	Number	Fair Value \$(4)	% to Total
Total	106	\$1,099,413	100%

Share price performance



Contacts

Manager

Jordan/Zalaznick Advisers, Inc. 9 West 57th Street 33rd Floor New York, NY 10019

Auditor

Ernst & Young LLP PO Box 9 Royal Chambers St. Julian's Avenue St. Peter Port Guernsey, GY1 4AF

Registrar

Equiniti Limited Aspect House Spencer Road Lancing West Sussex, BN99 6ZX

Administrator

Northern Trust International Fund Administration Services (Guernsey)Limited Trafalgar Court Les Banques St. Peter Port Guernsey, GY1 3QL

If you want more information regarding JZCP, please call Kit Dunford at FTI Consulting on +44 (0)20 3727 1143.

Disclaimer

Disclaimer
This Monthly Fact Sheet updates as of 31 January 2019 various information as to JZCP and its investment portfolio available from third parties as well as the valuations shown for unquoted Micro-Cap, Mezzanine and Real Estate investments. Before making investment decisions, investors should consider that the value of JZCP's investments, and the income from them, may go down as well as up and is not guaranteed; that the market price for JZCP shares, depending on supply and demand, may trade at a discount to NAV; and that past performance cannot be relied upon as a guide to future performance. Investors should also consult with their own independent financial and tax advisers when making investment decisions. Although issued and approved by JZCP, this Monthly Fact Sheet does not constitute a solicitation or advice to buy or sell any security.

Footnotes

- (1) Convertible Unsecured Subordinated Loan Stock (CULS)
- (1) Convertible Onsecured Subordinated Loan Stock (COLS)
 (2) Represents accreted balance as of 31 January 2019
 (3) Assumes an exchange rate as of 31 January 2019 of \$1.32 to £1.00.
 (4) USD in thousands