

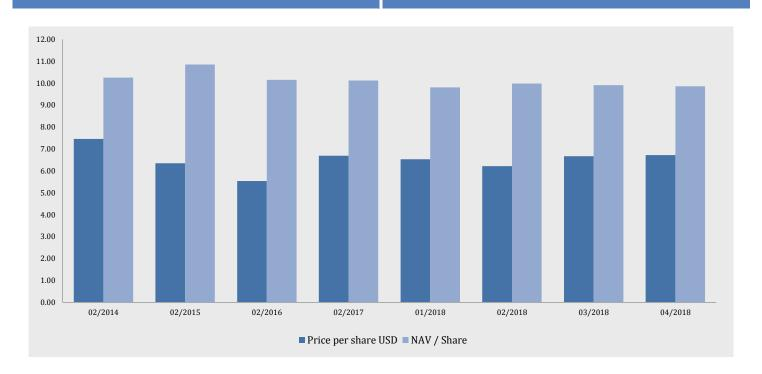


About JZCP

JZCP is a London listed fund which invests in US and European microcap companies and US real estate. It receives investment advice from Jordan/Zalaznick Advisers, Inc. ("JZAI"), which works with the existing management of microcap companies to help build better businesses, create value and deliver strong returns to investors.

Investment Objective

JZCP seeks to provide shareholders with a return by investing selectively in US and European microcap companies and US real estate.



Company Summary

	Ordinary Shares	ZDP Shares	CULS ⁽¹⁾
Number of Shares	83,718,831	11,907,720	3,886,114
Gross Assets (\$000's) in USD	\$1,144,009	n/a	n/a
NAV (\$000's) in USD	\$825,695	n/a	n/a
NAV per Share in USD	\$9.86	n/a	n/a
NAV per Share in GBP	£7.16	n/a	n/a
ZDP / CULS Value (£000's) in GBP	n/a	£45,998	£38,861 (2)
ZDP / CULS Value per Share	n/a	£3.86	£10.00
Quoted Market Price (End of Month) in GBP	£4.88	£4.38	£11.20
Market Capitalization (\$000's) in GBP	£408,548	£52,156	£43,524
Quoted Market Price (End of Month) in USD	\$6.72(3)	n/a	n/a
Market Capitalization (\$000's) in USD	\$562,713 ⁽³⁾	\$71,837(3)	\$59,948(3)
Premium / (Discount) to NAV per Share	(31.8%)	n/a	n/a
Premium / (Discount) to Value per Share	n/a	13.4%	12.0%
Currency in quotation	GBP	GBP	GBP
Ticker	JZCP	JZCZ	JZCC

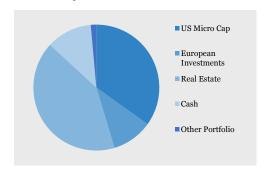
Top 10 Holdings (Excluding Cash & Equivalents)

	Investment Type	Value \$ (4)	% of Total
Industrial Services Solutions Vertical	US Micro-Cap	93,870	9%
Design District Assemblage	Real Estate	93,603	9%
Fulton Assemblage	Real Estate	68,461	7%
Williamsburg Retail Assemblage	Real Estate	66,198	7%
Greenpoint	Real Estate	63,563	6%
TierPoint	US Micro-Cap	46,813	5%
Jordan Health Products	US Micro-Cap	36,937	4%
Redbridge	Real Estate	32,306	3%
Esperante	Real Estate	29,728	3%
Roebling	Real Estate	29,028	3%
Top 10 Holdings (Ex. Casl	h & Equivalents)	\$560,508	56%
Remaining Holdings (Ex. Cash & Equivalents)		\$449,056	44%
Total Holdings (Ex. Cash & Equivalents)		\$1,009,564	100%





Summary of Portfolio

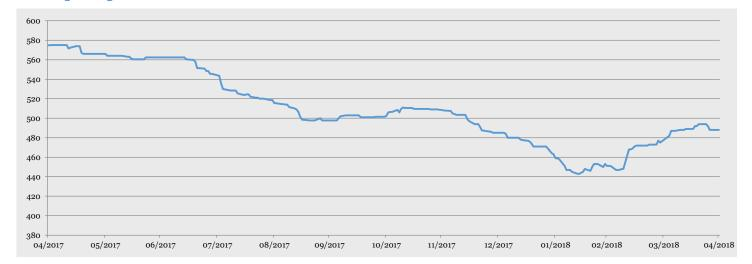


Total Private Investments Number Fair Value \$(4) % to Total US Micro Cap 35% 20 398,701 European Investments 119,687 10% 17 Real Estate 59 474,874 42% Other Portfolio 1% 3 16,302 Total 88% 99 \$1,009,564

Total Cash		
	Number Fair Value \$(4)	% to Total
Cash	133,945	12%
Total	\$133,945	12%

Total Investments and Cash Number Fair Value \$(4) % to Total Total 99 \$1,143,509 100%

Share price performance



Contacts

Jordan/Zalaznick Advisers, Inc. 9 West 57th Street 33rd Floor New York, NY 10019

Auditor Ernst & Young LLP PO Box 9 Royal Chambers St. Julian's Avenue St. Peter Port Guernsey, GY1 4AF Registrar Equiniti Limited Aspect House Spencer Road Lancing West Sussex, BN99 6ZX

Administrator Northern Trust International Fund **Administration Services** (Guernsey)Limited Trafalgar Court Les Banques St. Peter Port Guernsey, GY1 3QL

If you want more information regarding JZCP, please call Kit Dunford at FTI Consulting on +44 (0)20 3727 1143.

Disclaimer

Disclaimer
This Monthly Fact Sheet updates as of 30 April 2018 various information as to JZCP and its investment portfolio available from third parties whilst continuing as of 28 February 2018 the valuations shown above (and as included in the NAV) for Micro-Cap and unquoted Unaffiliated Mezzanine investments as reported in the Annual Financial Statements issued 22 May 2018. Before making investment decisions, investors should consider that the value of JZCP's investments, and the income from them, may go down as well as up and is not guaranteed; that the market price for JZCP shares, depending on supply and demand, may trade at a discount to NAV; and that past performance cannot be relied upon as a guide to future performance. Investors should also consult with their own independent financial and tax advisers when making investment decisions. Although issued and approved by JZCP, this Monthly Fact Sheet does not constitute a solicitation or advice to buy or sell any security.

Footnotes

- (1) Convertible Unsecured Subordinated Loan Stock (CULS) (2) Represents accreted balance as of 30 April 2018
- umes an exchange rate as of 30 April 2018 of \$1.38 to £1.00
- (4) USD in thousands.