

Company Summary

www.jzcp.com

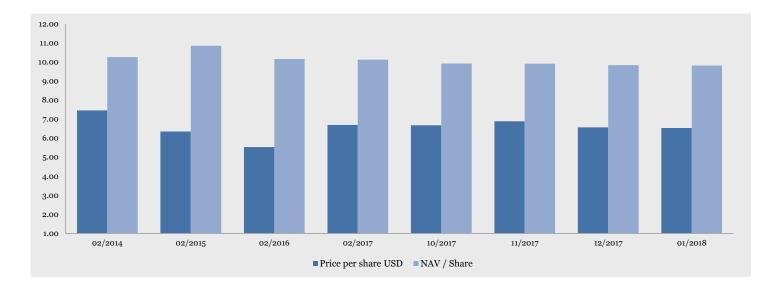
January 2018

About JZCP

JZCP is a London listed fund which invests in US and European microcap companies and US real estate. It receives investment advice from Jordan/Zalaznick Advisers, Inc. ("JZAI"), which works with the existing management of microcap companies to help build better businesses, create value and deliver strong returns to investors.

Investment Objective

JZCP seeks to provide shareholders with a return by investing selectively in US and European microcap companies and US real estate.



Company Summary

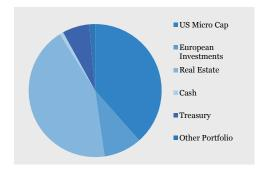
Top 10 Holdings (Excluding Cash & Equivalents)

Ordinary Shares	ZDP Shares 2022	CULS ⁽¹⁾
83,907,516	11,907,720	3,886,114
\$1,140,437	n/a	n/a
\$823,224	n/a	n/a
\$9.81	n/a	n/a
£6.90	n/a	n/a
n/a	£45,415	£38,861 ⁽²⁾
n/a	£3.81	£10.00
£4.59	£4.32	£11.20
£385,135	£51,441	£43,524
\$6.53 ⁽³⁾	n/a	n/a
\$547,682(3)	\$73,152(3)	\$61,894 ⁽³⁾
(33.5%)	n/a	n/a
n/a	13.3%	12.0%
GBP	GBP	GBP
JZCP	JZCZ	JZCC
	Shares 83,907,516 \$1,140,437 \$823,224 \$9,81 £6.90 n/a £6.90 £4.59 £385,135 \$6.53 ⁽³⁾ \$547,682 ⁽³⁾ (33.5%) n/a	Shares 2022 83,907,516 11,907,720 \$1,140,437 n/a \$823,224 n/a \$823,224 n/a \$9,81 n/a \$9,81 n/a £6.90 n/a £1,140,437 £45,415 £6.90 n/a £45,91 £4,32 £4,59 £4,32 £385,135 £51,441 \$6.53 ⁽³⁾ n/a \$547,682 ⁽³⁾ \$73,152 ⁽³⁾ (33.5%) n/a GBP GBP

	Investment Type	Value \$ (4)	% of Total
Design District Assemblage	Real Estate	98,899	9%
Industrial Services Solutions Vertical	US Micro-Cap	80,785	8%
Greenpoint	Real Estate	76,356	7%
Healthcare Revenue Cycle Management Vertical	US Micro-Cap	72,864	7%
Williamsburg Retail Assemblage	Real Estate	72,253	7%
Fulton Assemblage	Real Estate	67,475	6%
TierPoint	US Micro-Cap	46,813	5%
Redbridge	Real Estate	36,774	4%
Roebling	Real Estate	33,573	3%
Jordan Health Products	US Micro-Cap	33,000	3%
Top 10 Holdings (Ex. Cas	h & Equivalents)	\$618,792	59%
Remaining Holdings (Ex. Cas	h & Equivalents)	\$435,779	41%
Total Holdings (Ex. Cash	& Equivalents)	\$1,054,571	100%



Summary of Portfolio



Total Private Investments

	Number	Fair Value \$ ⁽⁴⁾	% to Total
US Micro Cap	21	438,548	38%
European Investments	16	105,552	9%
Real Estate	59	494,169	43%
Other Portfolio	3	16,302	2%
Total	99	\$1,054,571	92%

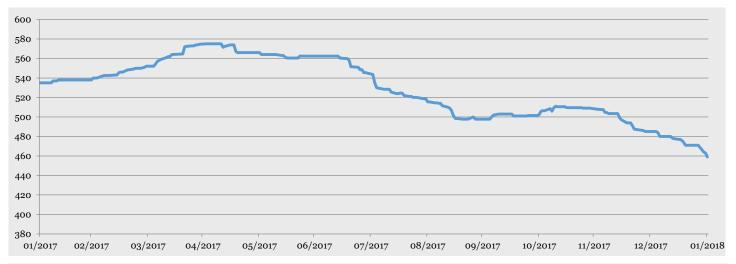
Total Cash

	Number	Fair Value \$ ⁽⁴⁾	% to Total
Cash		10,468	1%
US Treasury		74,884	7%
Total		\$85,352	8%

Total Investments and Cash

	Number	Fair Value \$ ⁽⁴⁾	% to Total
Total	99	\$1,139,923	100%

Share price performance



Contacts

Manager Jordan/Zalaznick Advisers, Inc. 9 West 57th Street 33rd Floor New York, NY 10019

Auditor Ernst & Young LLP PO Box 9 Royal Chambers St. Julian's Avenue St. Peter Port Guernsey, GY1 4AF

Registrar Equiniti Limited Aspect House Spencer Road

West Sussex, BN99 6ZX

Lancing

Administrator

Northern Trust International Fund Administration Services (Guernsey)Limited Trafalgar Court Les Banques St. Peter Port Guernsey, GY1 3QL

If you want more information regarding JZCP, please call Kit Dunford at FTI Consulting on +44 (0)20 3727 1143.

Disclaimer

Disclaimer This Monthly Fact Sheet updates as of 31 January 2018 various information as to JZCP and its investment portfolio available from third parties whilst continuing as of 30 November 2017 the valuations shown above (and as included in the NAV) for Micro-Cap and unquoted Unaffiliated Mezzanine investments as reported in the Interim Management Statement issued 20 December 2017. Before making investments decisions, investors should consider that the value of JZCP's investments, and the income from them, may go down as well as up and is not guaranteed; that the market price for JZCP shares, depending on supply and demand, may trade at a discount to NAV; and that past performance cannot be relied upon as a guide to future performance. Investors should also consult with their own independent financial and tax advisers when making investment decisions. Although issued and approved by JZCP, this Monthly Fact Sheet does not constitute a solicitation or advice to buy or sell any security.

Footnotes

- Convertible Unsecured Subordinated Loan Stock (CULS)
 Represents accreted balance as of 31 January 2018
 Assumes an exchange rate as of 31 January 2018 of \$1.42 to £1.00
 USD in thousands.