

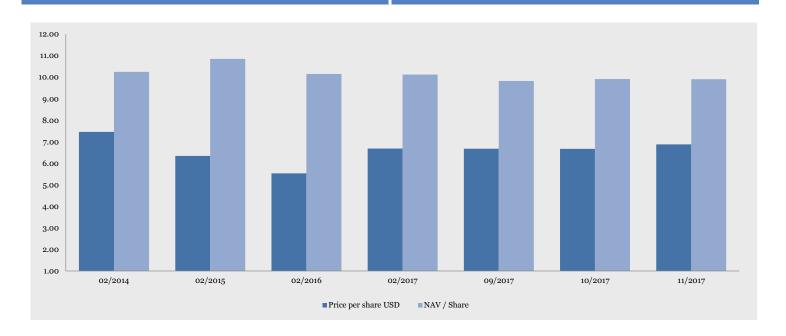


About JZCP

JZCP is a London listed fund which invests in US and European microcap companies and US real estate. It receives investment advice from Jordan/Zalaznick Advisers, Inc. ("JZAI"), which works with the existing management of microcap companies to help build better businesses, create value and deliver strong returns to investors.

Investment Objective

JZCP seeks to provide shareholders with a return by investing selectively in US and European microcap companies and US real estate.



Company Summary

	Ordinary Shares	ZDP Shares 2022	CULS ⁽¹⁾
Number of Shares	83,907,516	11,907,720	3,886,114
Gross Assets (\$000's) in USD	\$1,143,468	n/a	n/a
NAV (\$000's) in USD	\$831,259	n/a	n/a
NAV per Share in USD	\$9.91	n/a	n/a
NAV per Share in GBP	£7.32	n/a	n/a
ZDP / CULS Value (£000's) in GBP	n/a	£45,026	£38,861 (2)
ZDP / CULS Value per Share	n/a	£3.78	£10.00
Quoted Market Price (End of Month) in GBP	£5.09	£4.29	£11.20
Market Capitalization (\$000's) in GBP	£426,670	£51,084	£43,524
Quoted Market Price (End of Month) in USD	\$6.88(3)	n/a	n/a
Market Capitalization (\$000's) in USD	\$577,562(3)	\$69,150(3)	\$58,917(3)
Premium / (Discount) to NAV per Share	(30.5%)	n/a	n/a
Premium / (Discount) to Value per Share	n/a	13.5%	12.0%
Currency in quotation	GBP	GBP	GBP
Ticker	JZCP	JZCZ	JZCC

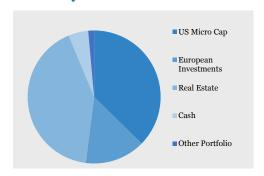
Top 10 Holdings (Excluding Cash & Equivalents)

Investment Type	Value \$ (4)	% of Total
Real Estate	98,899	9%
US Micro-Cap	79,938	7%
Real Estate	76,356	7%
Real Estate	72,253	7%
US Micro-Cap	72,188	7%
Real Estate	67,475	6%
European	63,170	6%
US Micro-Cap	46,813	4%
Real Estate	36,774	3%
US Micro-Cap	32,712	3%
h & Equivalents)	\$646,579	59%
Remaining Holdings (Ex. Cash & Equivalents)		41%
& Equivalents)	\$1,087,760	100%
	US Micro-Cap Real Estate US Micro-Cap Real Estate European US Micro-Cap Real Estate US Micro-Cap	US Micro-Cap 79,938 Real Estate 76,356 Real Estate 72,253 US Micro-Cap 72,188 Real Estate 67,475 European 63,170 US Micro-Cap 46,813 Real Estate 36,774 US Micro-Cap 32,712 h & Equivalents) \$646,579 sh & Equivalents) \$441,181





Summary of Portfolio

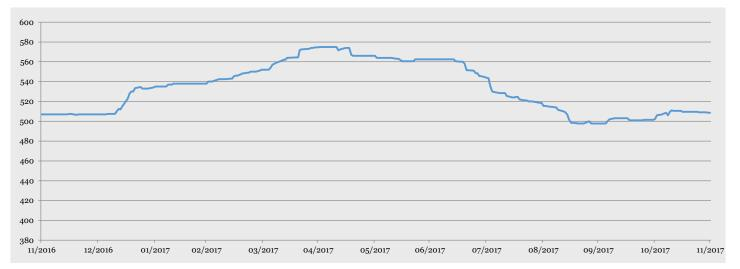


Total Private Investments Number Fair Value \$(4) % to Total US Micro Cap 37% 20 426,718 European Investments 15% 167,868 15 Real Estate 59 476,772 42% Other Portfolio 1% 4 16,402 Total 98 \$1,087,760 95%

	Number	Fair Value \$(4)	% to Total
Cash		55,187	5%
Total		\$55,187	5%
Total Investme	nts and Cash		

Total Investments and Cash				
	Number	Fair Value \$(4)	% to Total	
Total	98	\$1,142,947	100%	

Share price performance



Contacts

Manager Jordan/Zalaznick Advisers, Inc. 9 West 57th Street 33rd Floor New York, NY 10019

Auditor Ernst & Young LLP PO Box 9 Royal Chambers St. Julian's Avenue St. Peter Port Guernsey, GY1 4AF Registrar Equiniti Limited Aspect House

Spencer Road Lancing West Sussex, BN99 6ZX

If you want more information regarding JZCP, please call Kit Dunford at FTI Consulting on +44 (0)20 3727 1143.

Administrator

Northern Trust International Fund Administration Services (Guernsey)Limited Trafalgar Court Les Banques St. Peter Port Guernsey, GY1 3QL

Disclaimer
This Monthly Fact Sheet updates as of 30 November 2017 various information as to JZCP and its investment portfolio available from third parties as well as the valuations shown for unquoted Micro-Cap and Mezzanine investments. Before making investment decisions, investors should consider that the value of JZCP's investments, and the income from them, may go down as well as up and is not guaranteed; that the market price for JZCP shares, depending on supply and demand, may trade at a discount to NAV; and that past performance cannot be relied upon as a guide to future performance. Investors should also consult with their own independent financial and tax advisers when making investment decisions. Although issued and approved by JZCP, this Monthly Fact Sheet does not constitute a solicitation or advice to buy or sell any security.

- (1) Convertible Unsecured Subordinated Loan Stock (CULS)
- (2) Represents accreted balance as of 30 November 2017 (3) Assumes an exchange rate as of 30 November 2017 of \$1.35 to £1.00 (4) USD in thousands.